



## Eleanor Ceiling Shower Arm Extended & Vivian Shower Head Set

SKU#: S-1011/S-2008

**\$141**

Shower Head Size: 200mm

Head Height: 13mm

Total Head Height: 57mm

Arm Length/Reach: 450mm

Arm Backplate Width: 60mm

Construction: Brass

Finish: Chrome

Accreditation: AU Standard, WELS 9L/min, 3 Star and Watermark

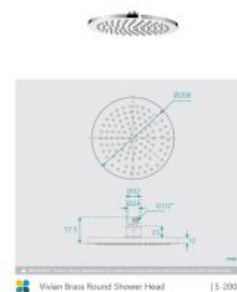
WELS Registration: S15002

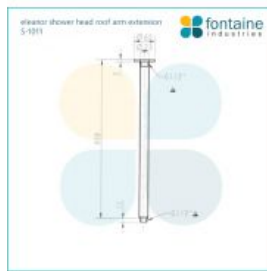
Warranty: 7 Year Product Warranty

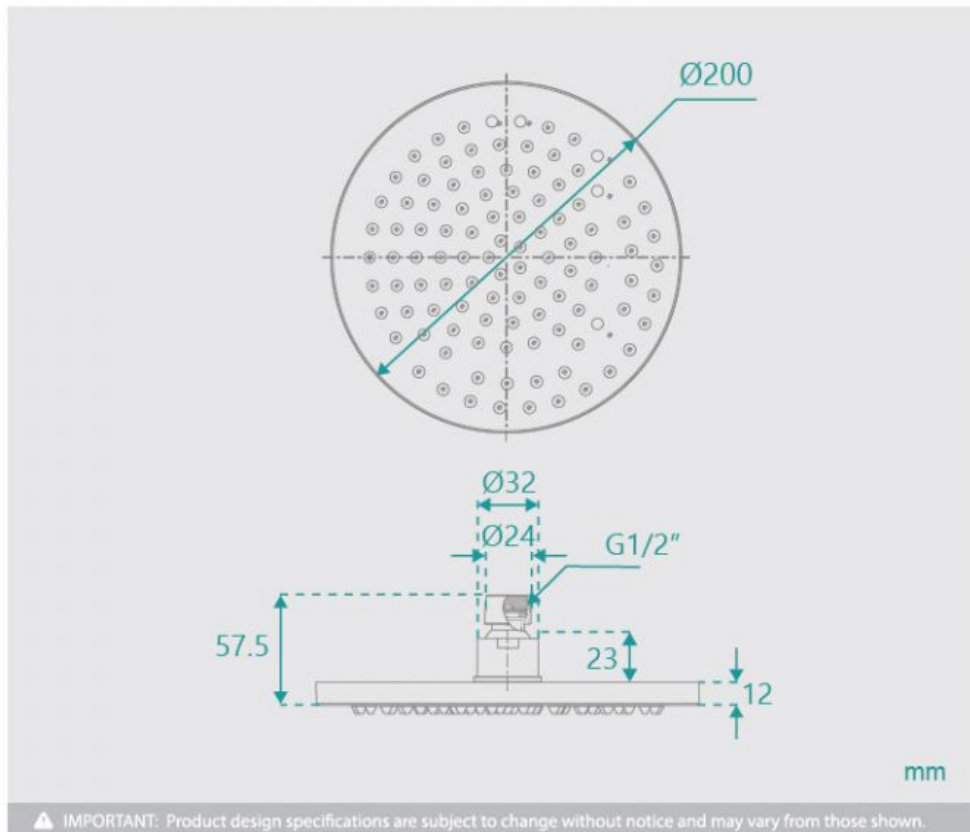
The Eleanor 450mm extended shower arm and the Vivian shower head are the perfect set for a classic and traditional shower design with a twist. The ceiling shower arm feature transforms your bathroom to add more luxury, but the soft and round edges keep a traditional element to the design. The Vivian shower head will also add luxury with its larger size and make it feel like hotel standards.

View our store to find a matching range or shower screen, vanity unit, mirror, basin or tap for your bathroom and save on combined delivery.

See listing image for measurement specification.







Vivian Brass Round Shower Head

| S-2008