



## Stonehenge 900 Vanity

SKU#: J-2021

\$263.25

\$405

HANDLE OPTION



**BENCHTOP OPTION** 



**BASIN OPTION** 



Standard Basin Size:  $585 \text{mm} \times 395 \text{mm} \times 135 \text{mm}^*$ Custom Stone Size:  $900 \text{mm} \times 480 \text{mm} \times 20 \text{mm}$ Cabinet Size:  $880 \text{mm} \times 465 \text{mm} \times 425 \text{mm}$ 

Cabinet Finish: White High Gloss

Stone Top Upgrade 20mm: Snow, Jet Black, Raw Concrete Timber Top 40mm: Timber Ash Natural, Timber Ash Walnut

Basin: Ceramic

Handle: Stainless Steel Rounded

Configuration: Two Soft Closing Drawers Warranty: 2 Year Product Warranty

\*Selecting different options may change these dimensions, please refer to the specification images.

The Stonehenge vanity unit is unique and charming in design. Featuring a solid benchtop top in a range of finishes, offering a sophisticated style and ample amounts of counter space for your everyday bathroom essentials. Its true beauty lies with the uniquely shaped above counter ceramic basin. The cabinet has two soft closing working drawers, and still has required plumbing space behind for easy installation. Tap and waste fittings shown in the photos are for illustration purposes only and are sold separately, add them to your order to complete your look.

\*Please note that stone and timber samples may differ from the actual product due to natural variations and batch differences. Colours displayed online may appear different due to screen settings. Standard stone and timber benchtops are supplied without holes, allowing for installation flexibility. Custom stone benchtop orders will be dispatched within 15 business days.

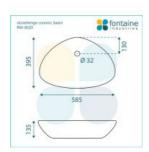
Vanities, 900mm Vanities, White, Wall Mounted Vanities, Gloss, White, Mid Year Sale

https://fontaineind.com.au/stonehenge-900 25/ 11/ 2024 Page 1 of 3










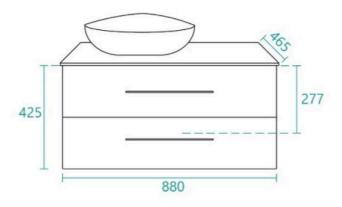


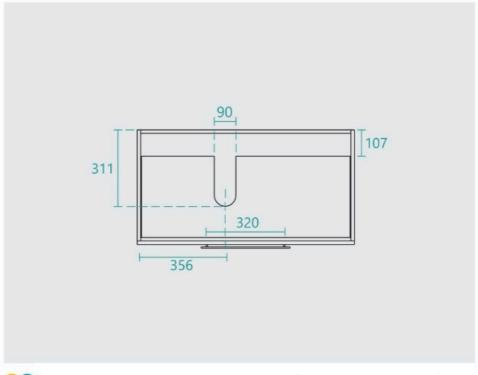












Stonehenge 900 Wall Mounted Vanity

| J-2021