



Manhattan 1500 Solid Ash Wall Mounted Vanity

SKU#: J-2068

\$1,527.20



BASIN OPTION



MIRROR OPTION



Standard Basin Size: 405mm x 405mm x 110mm* Cabinet Size: 1500mm x 480mm x 440mm Mirror Cabinet Size: 1500mm x 800mm x 150mm* Cabinet Finish: Ash with Natural finish Basin: Ceramic Handle: Fingerpull Hardware: Blum runners Configuration: Three fingerpull drawer Warranty: 1 Year Product Warranty

*Selecting different options may change these dimensions, please refer to the specification images.

The Manhattan wall mounted vanity is the latest solid wood design complimented by square ceramic basins for a modern look. This vanity has excellent design and craftsmanship with its mitred edges for a premium timber vanity look. The premium Ash hardwood has been stained to achieve this natural wood look. You will love the style and functionality of this vanity. It boasts excellent storage which is perfect for those who need a lot of storage space featuring blum runners & steel drawers inside. You won't find anything like this anywhere else especially at such an affordable price! Tap and waste fittings shown in the photos are for illustration purposes only and are sold separately, add them to your order to complete your look.

All timber vanities are fully assembled, finished and ready to install. For more information click here.

Timber samples shown may vary from the actual product as each unit will have its own natural characteristics. Natural variations in pattern and colour must be expected in timber, this variance is important to consider when buying more than one natural timber product. Please also note that your monitor may display colour differently.

Vanities, 1500mm Vanities, Wall Mounted Vanities, Double Basin Vanities, Timber Vanities, Mid Year Sale

IMPORTANT: Detail shown are as listed on the date of print & may change without notice. Detail may contain technical inaccuracies or typographical errors

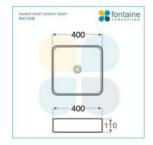
















Grielbourne bathroom goedakits



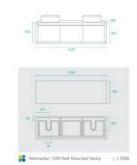


anebourie.bathroom.geclaid





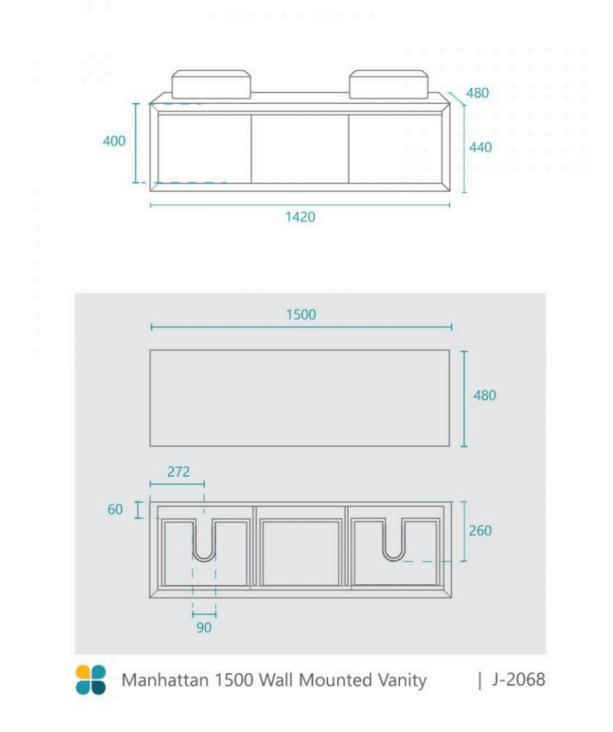




IMPORTANT: Detail shown are as listed on the date of print & may change without notice. Detail may contain technical inaccuracies or typographical errors.

https://fontaineind.com.au/manhattan-1500-solid-ash-wall-mounted





IMPORTANT: Detail shown are as listed on the date of print & may change without notice. Detail may contain technical inaccuracies or typographical errors.

https://fontaineind.com.au/manhattan-1500-solid-ash-wall-mounted